

Go Cell Therapy Onboarding

If you have any questions, please contact Pierre Fabre via email: go-cell-therapy@pierre-fabre.com





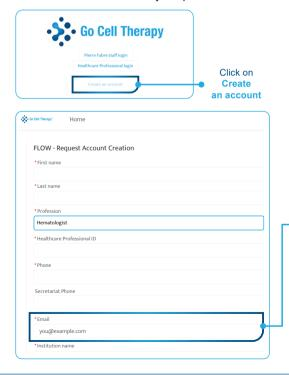
This material is provided for background and educational purposes by Pierre Fabre. This material is for the sole use of the intended recipient and may not be altered or further disseminated in any fashion by the recipient for further use.


What is the purpose of this document?

Go Cell Therapy is a platform launched by Pierre Fabre that allows all healthcare professionals involved in the ordering process of EBVALLO®
to order it. This document takes you through the steps to create an account on this platform, to then be able to order EBVALLO®.

Step 1: Request an account creation on the Go Cell Therapy platform

To create an account, go to the website www.go-cell-therapy.com and click on create an account.
 You will be asked to fill in your personal contact and professional information.






 Your email adress will be your username to connect to the platform. For security purpose, we recommend you to use only your institution address.

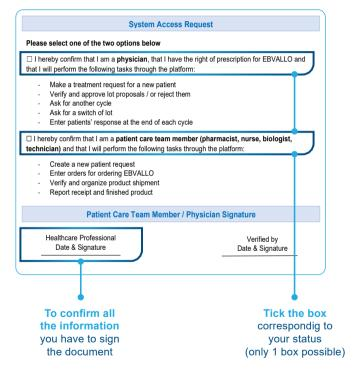
In case you use a different address, further documents to prove you are part of the healthcare team can be requested to open the account.

- For Healthcare Professionnal ID: please enter right here your national number or your licence number, depending on your country
- Institution authorization ID: field is not mandatory and refers to client identification for Pierre Fabre account

Step 2: Complete your training & Confirm your information

As soon as Pierre Fabre reviews your account creation, you will receive an email from go-cell-therapy@pierre-fabre.com with documents
for your personnal training (Go Cell Therapy User Guide and other information related to EBVALLO®) and a link to a Docusign
document to validate your information and training.





Step 3: Create your password & Log in

 Once you have created your account, you will receive an email from Go Cell Therapy (go-cell-therapy@pierre-fabre.com) to create your password:



 Your account is now created, you can access the platform with your email address and the password you created:

